DATA SHEET

18 FRAME BLOCK-STYLE PLUNGER PUMP



Stainless Steel Model:

1810

Stainless Steel

1810K

Flushed Model:



Model 1810 Shown (Mounting rails sold separately)

FEATURES

- Triplex plunger design delivers high efficiency and low pulsation.
- V-Packings and low pressure seals are completely lubricated and cooled by pumped liquid.
- Special UHMW or PTFE supported V-Packings for high pressure stability, chemical compatibility and extended life.
- Low upswept volume maximizes volumetric efficiency.
- Special high-density, polished, concentric ceramic plungers provide a true wear surface and extended seal life.
- Wet-end is easily serviced without entering crankcase.

SPECIFICATIONS	U.S. Measure	Metric Measure				
Flow	3.0 gpm	11.4 lpm				
Pressure Range	100 to 10,000 psi	6.9 to 689 bar				
Pump RPM*	1500 rpm	1500 rpm				
Inlet Pressure Range	Flooded to 60 psi	Flooded to 4.1 bar				
Max. Liquid Temperature	160° F	71°C				
Above 130°F call Cat Pumps for inlet conditions and elastomer recommendations.						
Bore	0.433"	11 mm				
Stroke	1.181"	30 mm				
Crankcase Capacity	42 oz.	1.241				
Inlet Ports (2)	1/2" NPT(F)	1/2" NPT(F)				
Flushing Ports (2)**	1/4" NPT(F)	1/4" NPT(F)				
Discharge Ports (3)	3/8" NPT(F)	3/8" NPT(F)				
Pulley Mounting	Either Side	Either Side				
Shaft Diameter	1.181"	30 mm				
Weight	60 lbs.	27.2 kg				
Dimensions	19.53 x 12.99 x 6.44"	496 x 330 x 164 mm				

^{*}Pump minimum is 100 RPM.

ELECTRIC HORSEPOWER REQUIREMENTS

FLOW		PRESSURE			RPM
		psi 5000	psi 7500	psi 10,000	
gpm	lpm	bar 345	bar 517	bar 689	
3.0	11.4	10.3	15.4	20.5	1500
2.0	7.6	6.8	10.3	13.7	1000
1.0	3.8	3.4	5.1	6.8	500

DETERMINING Rated gpm "Desired" gpm THE PUMP R.P.M. "Desired" rpm Rated rpm **DETERMINING** Нр gpm x psi (Electric Brake) THE REQUIRED H.P. 1460 **DETERMINING** Motor Pulley O.D. Pump Pulley O.D. **MOTOR PULLEY SIZE** Pump rpm Motor rpm

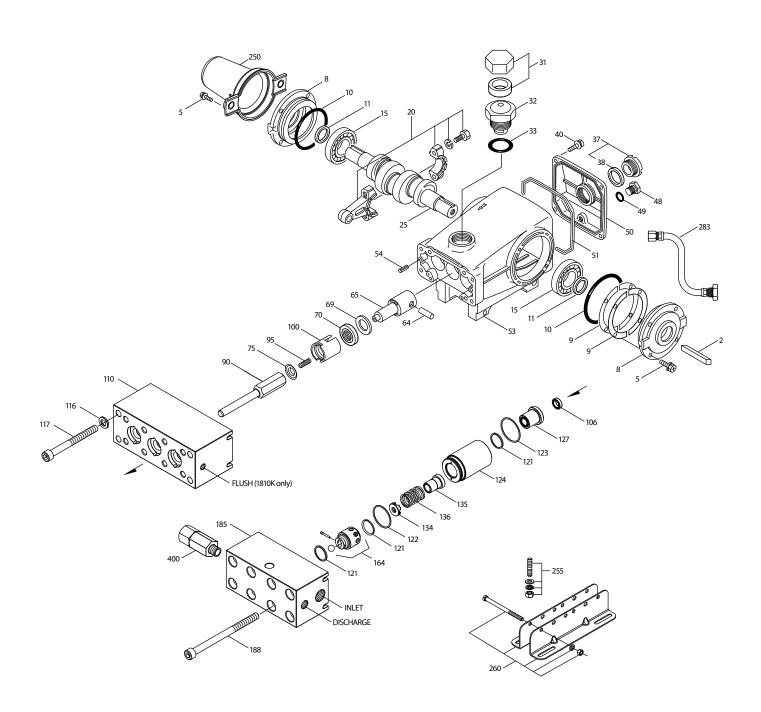
See complete Drive Packages [Includes: pulleys, belts, hubs, key] Tech Bulletin 003. Refer to pump **Service Manual** for repair procedure and additional technical information.

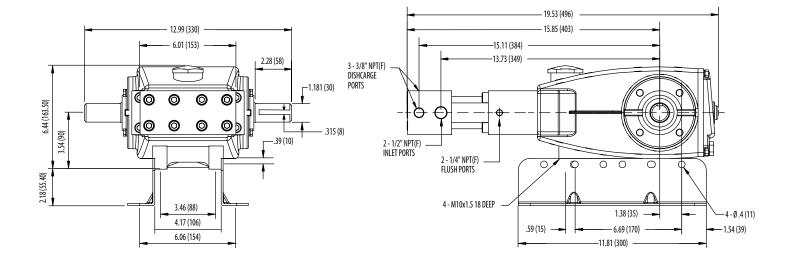
^{**}Flushed K Models: Special ported inlet manifold permits an external flush liquid providing cooling for hi-temp liquids and lubrication for low lubricity liquids.

PARTS LIST

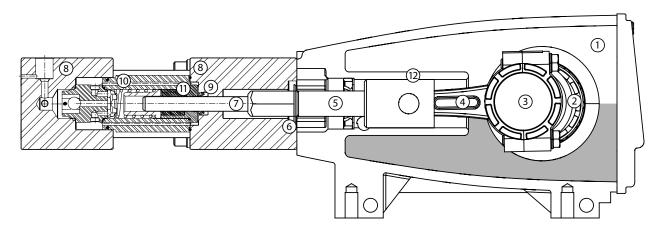
	PART NUMBER	MATL	DESCRIPTION	QTY
<u>2</u>	30067	STL	Key (M8x7.5x25)	1
5	92538	S	Screw, HHC Sems (M6x16)	8
8	43496	AL	Cover, Bearing (See Tech Bulletin 118)	2
9	815281	FBR	Split Shim, Bearing Cover, 2 Pc.	2
	814800	S	Split Shim, Bearing Cover, 2 Pc.	2
10	11340	NBR	O-Ring, Bearing Case - 70D	2
11	43495	NBR	Seal, Oil, Crankshaft	2
15	39060	STL	Bearing, Roller	2
20	48600	TNM	Rod Assy, Connecting	3
25	43494	FCM	Crankshaft - Dual End	1
31	828710	PE	Protector, Oil Cap w/Foam Gasket	1
32	43211	ABS	Cap, Oil Filler	1
33	14177	NBR	O-Ring, Filler Cap - 70D	1
37	92241		Gauge, Oil, Bubble w/Gasket - 80D	1
38	44428	NBR	Gasket, Flat, Oil Gauge - 80D	<u>.</u> 1
40	92542	S	Screw, HHC Sems (M6x20)	4
48	25625	STCP	Plug, Drain (1/4"x19BSP)	1
			O-Ring, Drain Plug - 70D	
49	23170	NBR		1
50	49276	ALE	Cover, Rear (See Tech Bulletin 118)	1
51	44834	NBR	O-Ring, Rear Cover - 70D	1
53	115471	AL	Crankcase (Inclds: 54) (See Tech Bulletin 118)	1
54	27488	S	Pin, Guide	2
64	43507	CM	Pin, Crosshead	3
65	48892	SSHB	Rod, Plunger, Short	3
69	126592	STCP R	Washer, Seal	3
70	43500	NBR	Seal, Oil, Crankcase	3
75	43506	S	Slinger, Barrier	3
90	76595	CC	Assembly, Plunger, M11x80, w/S Holder	3
95	31585	S	Stud, Plunger (M6 x 20)	3
100	995590	POP	Retainer, Seal	3
106	76120	ST	Seal, LPS w/S-Spg	3
100				
110	76111	ST2	Seal, LPS	3
110	76840	<u>S</u>	Block, Housing	1
	76850	S	Block, Housing (Model 1810K)	1
116	31545	S	Washer, Flat (M10)	4
117	31695	S	Screw, HSH (M10 x 100)	4
121	31565	PTFE	Ring, Cylinder Sealing	9
122	31485	NBR	O-Ring, Front Cylinder - 70D	3
	76113	FPM	O-Ring, Front Cylinder - 70D	3
123	31475	NBR	O-Ring, Rear Cylinder - 70D	3
	31476	FPM	O-Ring, Rear Cylinder - 70D	3
124	76490	S	Cylinder	3
	76495	S	Cylinder (Model 1810K)	3
127	76310	UHMW	Assembly, V-Packing w/BZ Cylinder Support	3
_	76431	PTFE	Assembly, V-Packing w/BZ Cylinder Support	3
134	76350	S	Valve, Inlet	3
135	76115	PET	Retainer, Inlet Spring	3
136	31575	<u>S</u>	Spring, Inlet Valve	3
164	76510	S	Seat, Ball Assembly w/Ceramic Ball	3
185	76885	S	Manifold, Inlet/Discharge, Block-Style	1
188	31692	S	Screw, HSH (M10 x 140)	8
250	30764S	NY	Protector, Shaft w/Two SS Screws	1
255	30264	STZP	Mount, Direct	1
260	30613	STZPR	Mount, Rail Assy	1
	990550	STZPR	Mount, Rail (Required on Diesel/Gas)	1
269	30206	F	Pulley (10") AB [See Tech Bulletin 003]	1
203 274	30059	STL	Hub, "H" (M30) (Keyway M8) [See Tech Bulletin 003]	1
283	34334		Kit, Oil Drain (3/8" x 24") (See Tech Bulletin 077)	1
299	992810	S	Head, Complete, w/Plungers	1
	992820	S	Head, Complete, w/Plungers (Model 1810K)	1
300	76810	NBR*	Kit, Seal (Inclds: 106, 121, 122, 123, 127)	1
	76811	FPM*	Kit, Seal (Inclds: 106, 121, 122, 123, 127)	1
310	76820	NBR	Kit, Valve (Inclds: 121, 122, 123, 134, 136, 164)	1
400	9920	SS	Assembly, Rupture Disc (Relief Valve) (Includes 3 discs)	1
	76010	SS	Rupture Disc, 15K	1
	6107	_	Oil, Bottle (21 oz.) ISO-68 Hydraulic	2
			(Fill to specified crankcase capacity prior to start-up)	
			(Fill to specified crafikcase capacity phor to start-up)	

EXPLODED VIEW





Model 1810, 1810K



- Die cast aluminum crankcase means high strength, lightweight, and excellent tolerance control.
- **2.** Oversized crankshaft **bearings** provide ex-tended bearing life and pump performance.
- **3.** Chrome-moly **crankshaft** provides unmatched strength and surface hardness for long life.
- **4.** Matched oversized TNM **connecting rods** noted for superior tensile strength and bearing quality.
- Special stainless steel high strength plunger rods for high load bearing and longevity.

The stainless steel **slinger** provides back-up

- protection for the crankcase seal, keeping pumped liquids out of the crankcase.

 7. Special concentric, high-density, polished, solid
- Special concentric, nign-density, polished, solid ceramic plungers provide a true wear surface and extended seal life.
- Manifolds are a high tensile strength stainless steel for long term, continuous duty and corrosion resistance.
- 100% wet seal design adds to service life by allowing pumped liquids to cool and lubricate on both sides.
- **10.** Precision stainless steel **seat and ceramic ball** provide true sphericity and extended life.
- 11. Special UHMW or PTFE supported V-Packings for high pressure stability, chemical compatibility and extended life.
- **12. Crossheads** are 360° supported for uncompromising alignment.

⚠ CAUTIONS AND WARNINGS

All High Pressure Systems require a primary pressure regulating device (i.e. regulator, unloader) and a secondary pressure relief device (i.e. pop-off valve, relief valve). Failure to install such relief devices could result in personal injury or damage to pump or property. Cat Pumps does not assume any liability or responsibility for the operation of a customer's high pressure system.

Read all CAUTIONS and WARNINGS before commencing service or operation of any high pressure system. The CAUTIONS and WARNINGS are included in each service manual and with each Accessory Data sheet. CAUTIONS and WARNINGS can also be viewed online at www.catpumps.com/cautions-warnings or can be requested directly from Cat Pumps.

WARRANTY

View the Limited Warranty on-line at www.catpumps.com/warranty.



CAT PUMPS

1681 - 94TH LANE N.E. MINNEAPOLIS, MN 55449-4324 PHONE (763) 780-5440 — FAX (763) 780-2958 e-mail: techsupport@catpumps.com www.catpumps.com